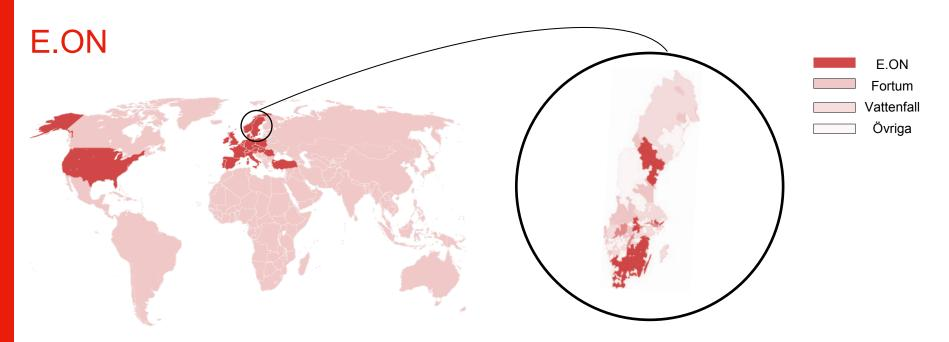
Mike Hirst 17.10.2018

# E.ON Energy distribution Microgrid in southern Sweden

Control, operation, management and power quality within a 100% converter, zero-inertia microgrid





#### Global

- € ~38,2 BEuro in revenues
- >22 M customers
- ✓ ~ 43.000 employees

#### **E.ON Energidistribution**

- 685 primary s(5) 44.460 secondary substations
  - 📡 ~ 8.656 km HV-grid & ~128.208 km MV-Grid
- **\*\*\* \* 1,2** BEuro in network investment

# Background – changes to the grid structure in Europe/US

#### New challenges in the energy market



#### <u>The Grid</u>:

In rural areas grids can be overdimensioned and are expensive to reinvest in.

In other parts with lots of renewables or growing demand there can be bottlenecks to deliver enough power

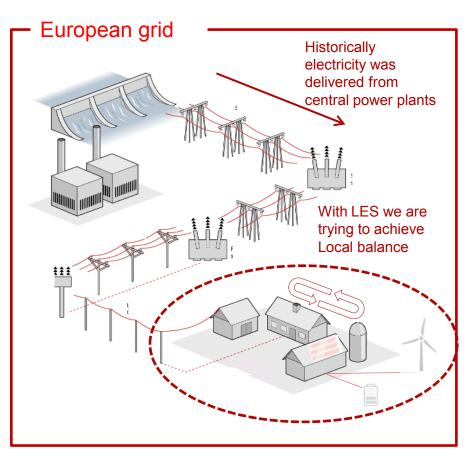
#### Production:

Renewables in general and small scale (PV) are growing and getting more competitive together with energy storage technologies

#### **Customers:**

sufficient

Customers demand green electricity and are also interested in becoming self-



# EU's "Winter package"

In the Winter package it is stated that:

- 1. Member States shall ensure that local energy communities:
- (a) are entitled to own, establish, or lease community networks and to autonomously manage them;

where relevant, a local energy community may conclude an agreement with a distribution system operator to which their network is connected on the operation of the local energy community's network;

If this becomes reality, it would likely mean that Local Communities will be created to:

- 1. Maximize self consumption
- 2. Minimize the cost of energy

# **E.ON LES Project objectives**

#### The objective of this LES Project is mainly:

- To build and demonstrate capability (technical and commercial)
- Understand the business of LES, cost drivers, barriers, possibilities etc.
- Develop business cases and business models as well as identifying potential customers





The vision is to develop new, demanded solutions on the energy market and bring E.ON closer to the customer



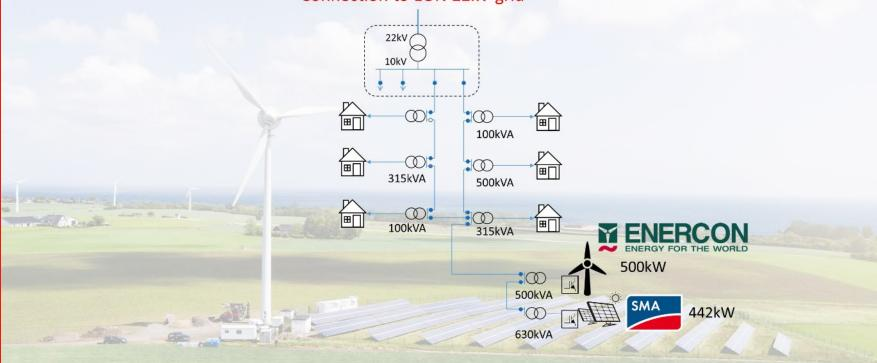
# Simris – Simrishamn's Municipality



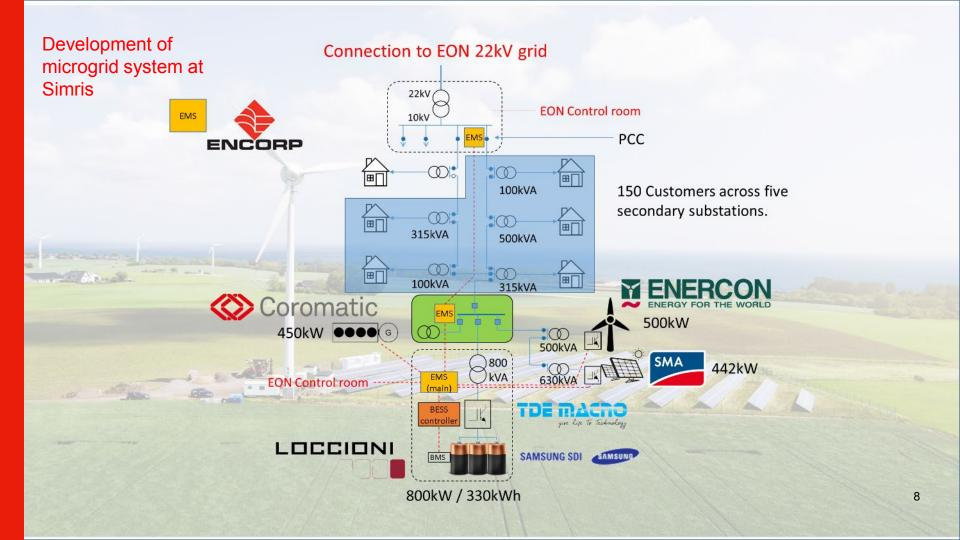


#### Existing circuit at Simris

#### Connection to EON 22kV grid




7



# LES Simris – Microgrid components

The microgrid was inaugurated in October 2017



Red = New Blue = existing

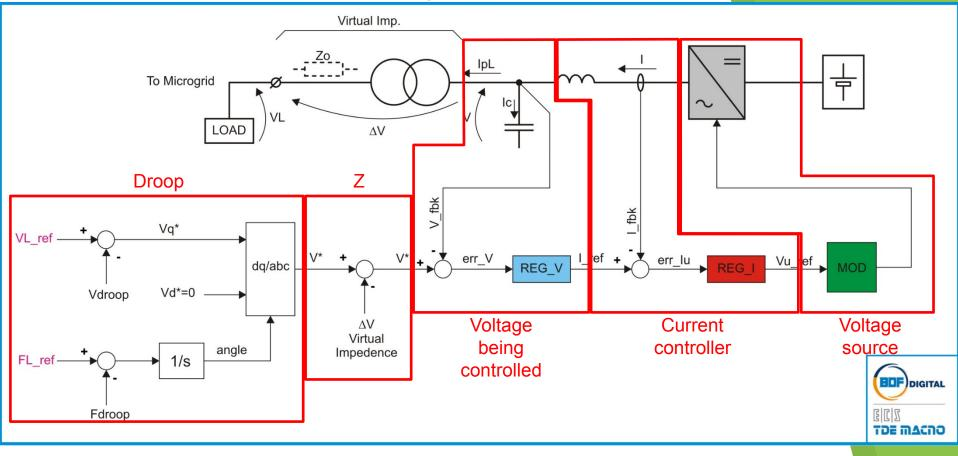


Battery system

Back-up generator

9

#### Control structure for battery PCS

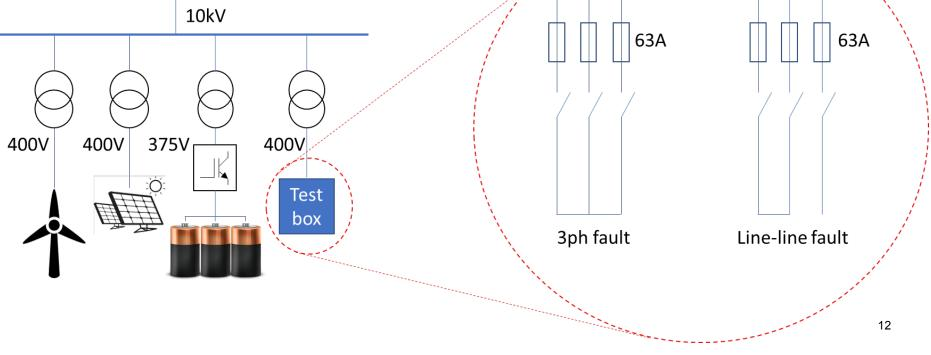


Courtesy of BDF Digital / TDE Macno

# Battery PCS summary

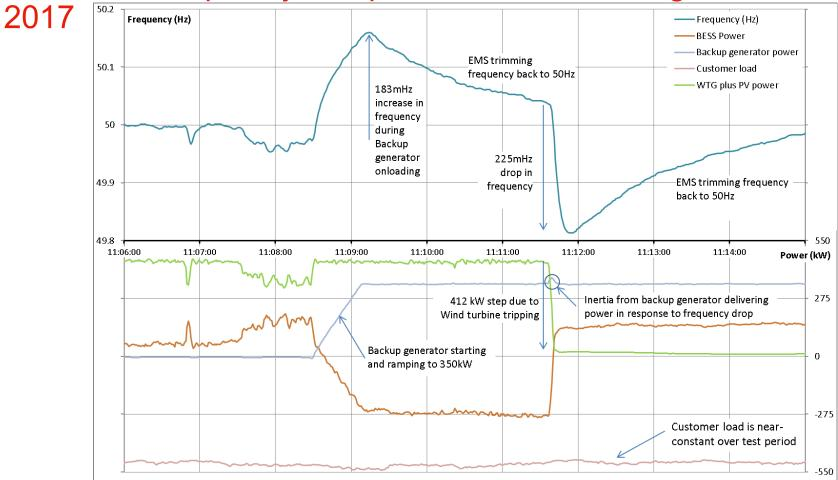
- Standard 3-limb bridge hardware
- Control approach enables the functions that we require:
  - Operation in grid-connected and islanded mode
  - Power sharing with other power electronics and conventional synchronous generation
  - Seamless transition to between modes without high speed communication
  - Fault clearance and recovery
- Estimated 10% increase in cost compared to basic power electronicss interface
  - Partially attributable to low ac voltage to allow fully circular capability for all battery voltages
- Would not currently be compliant with all National Grid (UK TSO) draft requirements for Grid-Forming inverters
  - Parallel development activities
  - Meets all design intents, but in different way to that envisaged
- Additional tests planned to demonstrate transient power sharing

# Fault testing setup (customers not connected for this test)



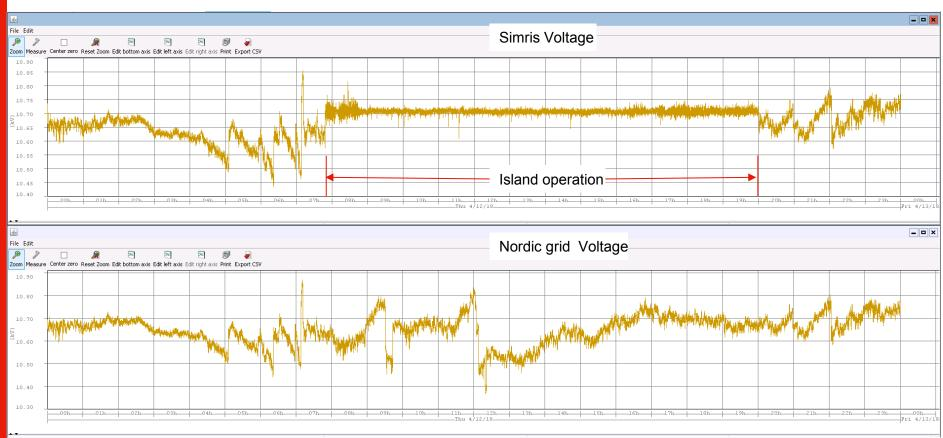
#### Voltage and current during 3ph fault, 63A fuse – Battery and Solar<sub>1v (%)</sub> 102 98 94 Fault cleared an $\pm 2\%$ voltage restored within 90 within 50ms 150ms Voltage Time (ms) 86 150 100 150 200 300 50 2 50 3 50 400 -\$0 -Current I (%) 120 90 60 30 0

#### Results – Frequency and power of first islanding tests Dec



14

## Island Voltage vs Nordic system 12 April

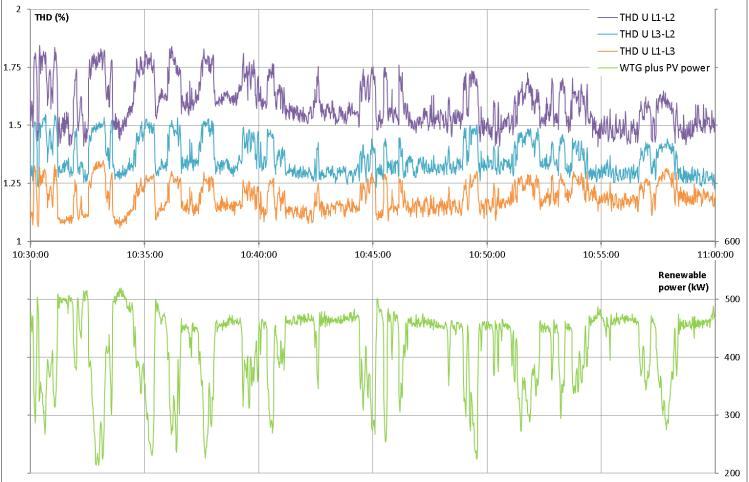


## Total Harmonic Distorsion – THD 13th April (specification 8%



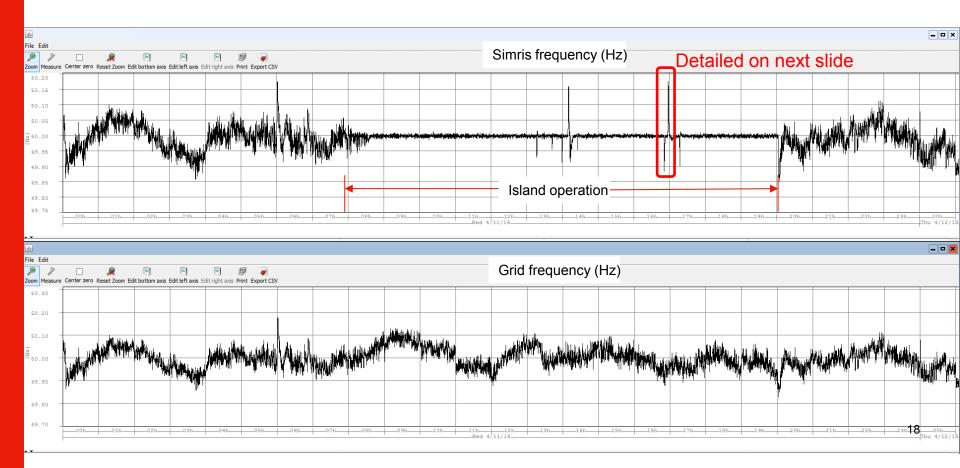


#### THD -varies inversely with wind power when islanded

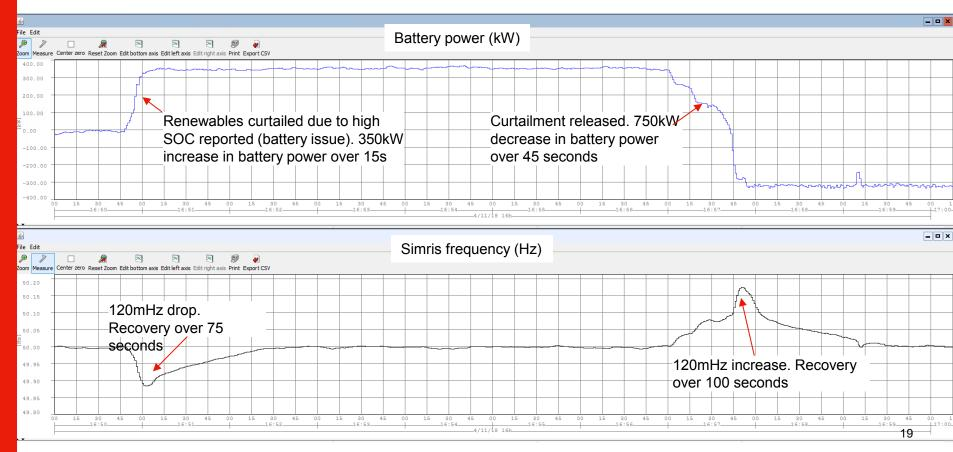


17

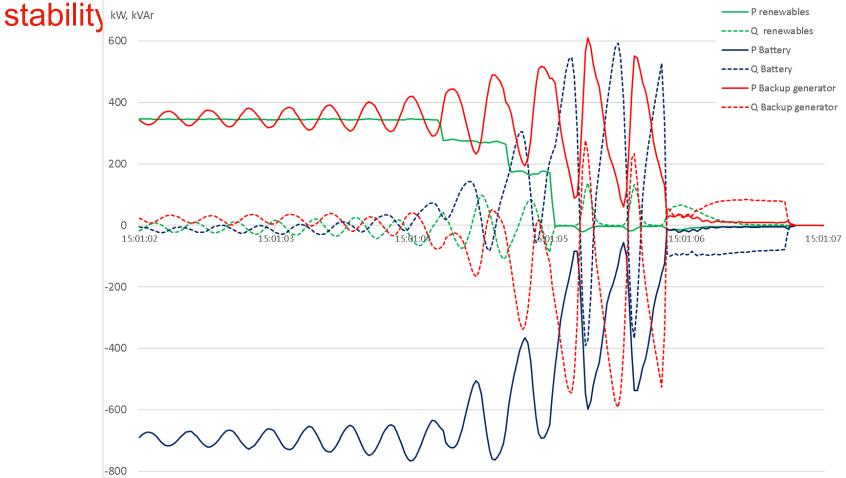
#### Frequency compared to Nordic system 11th April

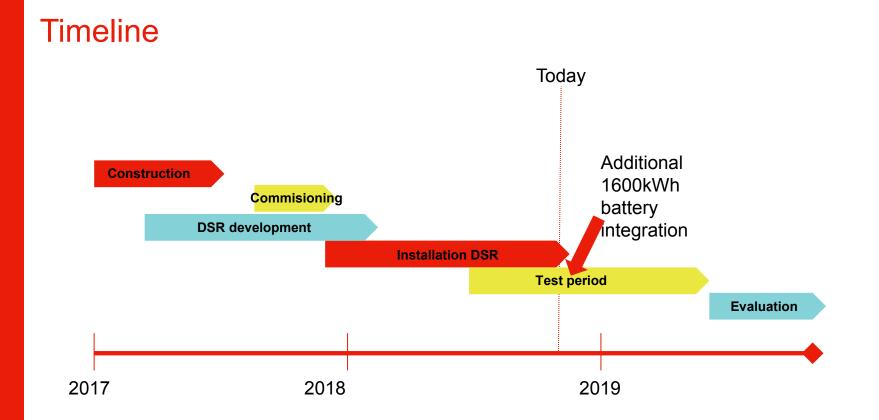


#### Frequency compared to Nordic system 11th April



#### Changes to 1 or 2 inverter parameters can seriously affect





# Summary

- Novel battery and power electronics systems have allowed the integration of a microgrid system with operation on 100% converters (zero inertia):
  - 20yr old Enercon wind turbine
  - 6yr old Solar generation
- Power quality well within statutory limits (voltage, frequency, THD etc.)
- Security of supply maintained througout transitions and during island operation
- Fault current behaviour has been tested and is acceptable
- A zero-inertia (no classical inertia) system is capable of handling big load steps
- Additional battery with power electronics will be added by end 2018



This project has received funding from the European Union's Horizon 2020 research and innovation programme under grant agreement n°731289

# Thank you for your attention

If you want to follow the system live: les.eon.se For more information, please visit www.eon.se/simris



Mike.Hirst@eon.com